
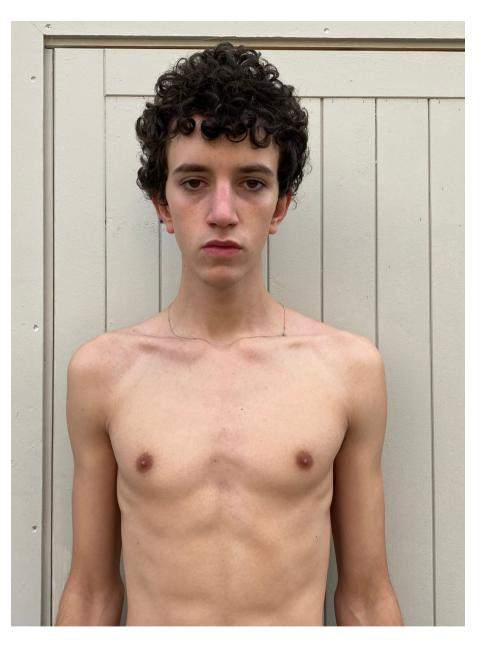


HENRY HEIGHT 189 - 6' 2" CHEST 88 - 35" WAIST 71 - 28" HIPS 80 - 31" SHOES 45 - 11
















page 4 / Crew Model Management / HENRY